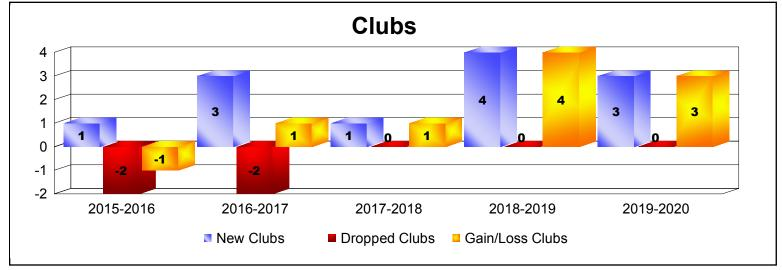
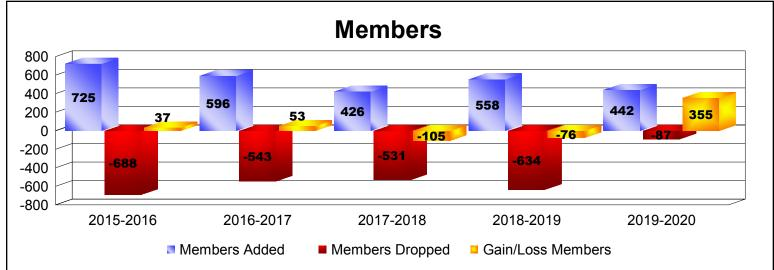
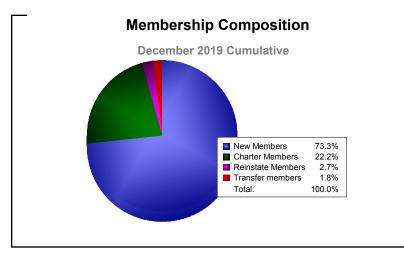
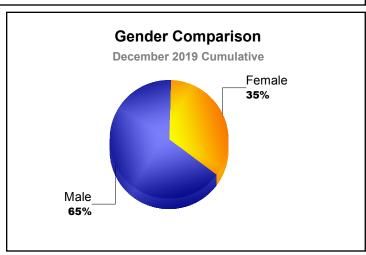
District 300 G1 As of December 2019 Cumulative

Year	New Clubs	Dropped Clubs	Gain/ Loss Clubs	New Members	Charter Members	Reinstate Members	Transfer Members	Total Member Added	Total Members Dropped	Gain/ Loss Members
2015-2016	1	-2	-1	668	28	23	6	725	-688	37
2016-2017	3	-2	1	448	100	35	13	596	-543	53
2017-2018	1	0	1	352	47	24	3	426	-531	-105
2018-2019	4	0	4	378	135	30	15	558	-634	-76
2019-2020	3	0	3	324	98	12	8	442	-87	355
Average	2	-1	2	434	82	25	9	549	-497	53









MBR0065 Page 1 of 1 1/6/2020 4:33:39AM